

ENGLISH

Language Integrated with Art

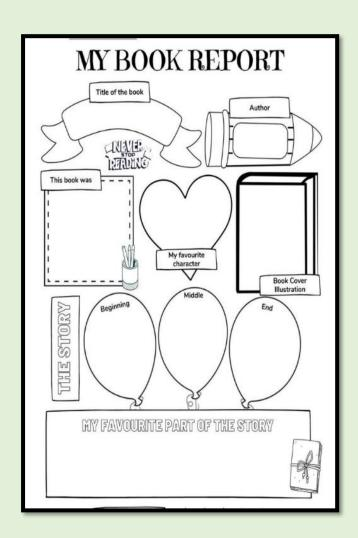
"A plate of great Indian food is like a celebration for your senses." Keeping this thought in mind, ask your mom to cook a traditional dish for you. Now, record a short video with a speech on that dish including information about:

- Its name
- Ingredients used to prepare it
- Recipe to prepare it
- Why do you like it?

Also, draw a picture of the dish and note down the above information in an A4 sheet. (Post your video in the Class WhatsApp Group)

Reading Space


Reading is important because it develops the mind. It also helps to develop language skills. So, read any interesting story book and fill in the format given below.



Story Writing

Number the following pictures according to the sequence and write a story in an A4 sheet in your own

words. (Word limit: 80)



• Complete the diary entry with words from the given clues:



I went out shopping with my family last Saturday. First, we went to the ______. Later we went to the ______ to see an exhibition. Then, I played with my brother in the ______. After that, we had lunch in a ______. Finally, we watched a football match in the ______.

• Now it's your turn to write your diary. What did you do last week? Where did you go? Who did you go with? Do you like it?

Creating your own A-Z Dictionary

Make your own dictionary booklet of three words each with meaning in colored sheets.

Reading Aloud

Read English newspaper daily (loud reading) for at least 10 minutes.

हिंदी

प्रश्न 1. नीचे दिए गए चित्र को ध्यानपूर्वक देखिए व 10 से 12 वाक्य लिखिए।



प्रश्न 2. "विद्यार्थियों के लिए लक्ष्य निर्धारण महत्वपूर्ण है क्योंकि यह ध्यान और दिशा प्रदान करता है, प्रेरणा बढ़ता है और समय प्रबंधन कौशल को बढ़ाता है ।"

आप जीवन में क्या बनना चाहते हैं ? अपने जीवन का लक्ष्य लिखिए व उसे प्राप्त करने के लिए आप क्या-क्या कदम उठाएंगे ?



प्रश्न 3." खेलने क्दने का लो संकल्प, स्वस्थ रहने का यही विकल्प"। इस तथ्य को ध्यान में रखकर अपने मनपसंद खेल के विषय में बताते हुए उससे संबंधित नियमों का उल्लेख करिए।

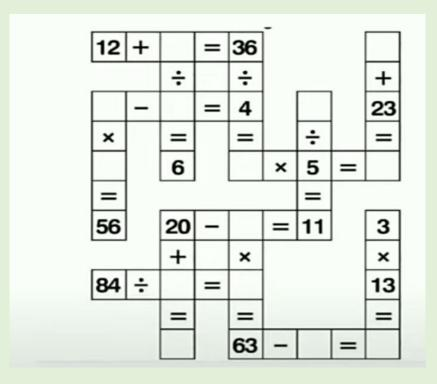
प्रश्न 4. प्रतिदिन हिंदी का समाचार पत्र को बोलकर पढ़िए। (10-15 मिनट)

प्रश्न 5. कक्षा में कराया गया सारा कार्य समझकर याद करिए व लिखने का अभ्यास करिए।

प्रश्न 6. सुलेख पुस्तिका में दस पृष्ठ सुलेख करिए।

MATHEMATICS

Q.1 Solve the following *Crossword Puzzle*.



Q.2 MAGIC SQUARE

Use digits 1 to 9 to fill the square so that sum of each row and column equals to 15.

2		6
9	5	
		8

Q.3 Solve the following *SUDOKU*.


Rule: - Fill the numbers 1, 2, 3, 4, 5, 6 in such a way that each row, column and block should contain the numbers 1 to 6 without any repetitions.

3		4		
	5	6		3
		1		
1		3		5
6	4		3	1
	1		4	6

Q.4 FUN ACTIVITY: Write the numbers 5,10, 15, 20, 25 and 30 in the squares so that each line of the cross adds up to 60.

5,10,15,20,25,30


Total must be 60



Q.5 *REAL-WORLD PROBLEM:* Solve 20 words problems based on the Mathematical Operations i.e. Addition, Subtraction, Multiplication and Division (5 from each Operation).




Q.6 FUN WITH TABLES: Make a booklet on tables 2 to 15.



EVS ANIMAL KINGDOM - (OBSERVATION AND WRITING)

• Observe few animals from your surroundings (e.g. cat, dog, cow, bird or lizard etc).



- Write their names, habitat, food they eat, whether they give birth to babies or lay eggs or any special feature.
- Animals are our friends. Spend some time with them and write how you can take care of them.
- Honeybees are amazing insects. They are very useful for us. Observe a beehive in your surrounding from a safe distance and write any five interested facts about them.

ART ACTIVITY-

Draw a Honeybee and label its body parts.

FUN ACTIVITY-

• Taste honey and describe its colour, smell and taste.

SAVE NATURE:

- Plant a small sapling in a pot or in your garden.
- Water it daily and write few sentences about how you take care of it.

SCRAP BOOK:

 Go for a nature walk, observe different types of plants. Pick the fallen flowers, dry them and make a scrap book with them.

POSTER MAKING:

- Make poster on "SAVE NATURE".
- Write a slogan on **SAVE NATURE** and decorate it.



FUN WITH SCIENCE:

Show that flowers can be used as natural dyes.

Art and Craft

S.No.	TOPIC	Required Material	Examples
1.	DRAWING AND PAINTING Draw and color a bunch of flowers with plastic bag impression.	Drawing sheet, plastic bag or balloon, watercolor, brush, etc	
2.	CRAFT Wall hanging (By bangles, mirrors, etc.)	Bangles, wool, beats or pearls, cardboard, some decorative material, etc. NOTE: You are free to make any design.	Ann 122
3.	GREETING CARD Make a beautiful birthday Pop-up greeting card by cutting and pasting paper flowers	Color sheet, sketch pen set, fevicol, some decorative material, etc. LINK: https://youtu.be/P S1YmFc228?si=2bd9qEuhAgsI-r3x NOTE: You are free to make any design.	Figure 2 Annual Control of the Contr

LIFE SKILLS AND PHYSICAL ACTIVITIES

Personal Hygiene Check: Create a hygiene chart where students track their daily habits like brushing, handwashing and grooming habit, etc.

Safety Skills: Draw traffic signals that you observe while crossing the road in an A4 sheet.



PHYSICAL ACTIVITY

Balancing & Coordination Game: Try walking on a straight line / balancing a book on the head / hopping on one foot. Record a short video of your own performing any one of the games mentioned above and post it in the Class WhatsApp Group

